







American Indian/Alaska Native Enrollment in the Federally-Facilitated Marketplace (FFM)

Niall Brennan
Chief Data Officer
Centers for Medicare & Medicaid Services

This information has not been publicly disclosed and may be privileged and confidential. It is for internal government use only and must not be disseminated, distributed, or copied to persons not authorized to receive the information. Unauthorized disclosure may result in prosecution to the full extent of the law.

AI/AN and the Marketplace

- As of February 15, 2015, ~11.4 million consumers have signed up or have been automatically renewed for 2015 healthcare coverage
 - 37 states are using the healthcare.gov platform for 2015 8.6 million consumers
 - 14 states are operating their own Marketplace platform for 2015 2.8 million consumers
- On average, consumers can choose from 40 different healthcare plans
- Members of federally recognized tribes and Alaska Native Claims Settlement Act (ANSCA) Corporation Shareholders
 - Can enroll in Marketplace coverage any time of year and can change plans up to once a month
 - Can qualify for a
 - Zero cost-sharing plan (at any metal level) if their income is < 300% of the federal poverty level
 - Limited cost-sharing plan (at any metal level) if their income is >300% of the federal poverty level



FFM Plan Selections and Self-Reported Race

- Total FFM Plan Selections (as of 1-16-15) = 7.15 million
- Consumers self-report race when applying for health insurance coverage via the Marketplace
 - Over 2.4 million consumers did not select a race
 - 1% of consumers who selected a race, selected more than one race

	N	
Race Code	(thousands)	%
White	3,142	66%
African-American/ Black	640	14%
Latino	471	10%
Asian	400	8%
American Indian / Alaska Native	22	<1%
Native Hawaiian / Pacific Islander	4	<1%
Multiracial	63	1%
Subtotal: Plan Selections With Available Data on Self-Reported Race/Ethnicity	4,742	100%



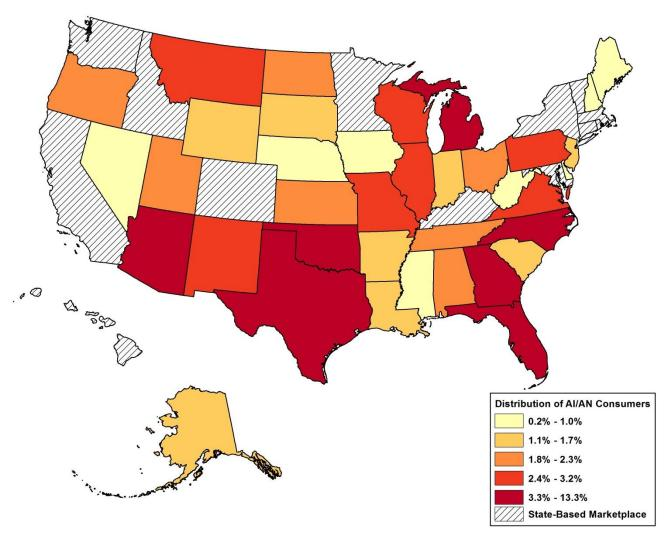
Identifying AI/AN Consumers (2015 FFM)

- We used 2 methods for identifying the Al/ AN population:
 - Using the race selected by the consumer when they apply for Marketplace coverage (individuals do not have to select a race and may select more than one race)
 - Using the cost-sharing variant that is only available to an individual who
 is a member of a federally recognized tribe or a shareholder of the
 Alaska Native Claims Settlement Act (ANCSA)

	N	
Al/AN Consumers (data as of 2-8-15)	(thousands)	%
American Indian or Alaska Native	25.8	43%
More than 1 Race - one designated as AI/AN	30.7	51%
CSR Variant and no AI/AN designation	3.6	6%
Total	60.1	100%

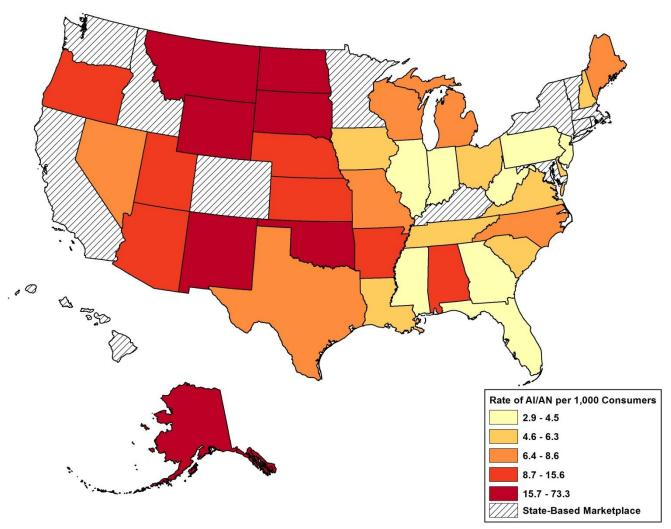


Distribution of AI/AN Consumers by State (2015 FFM)



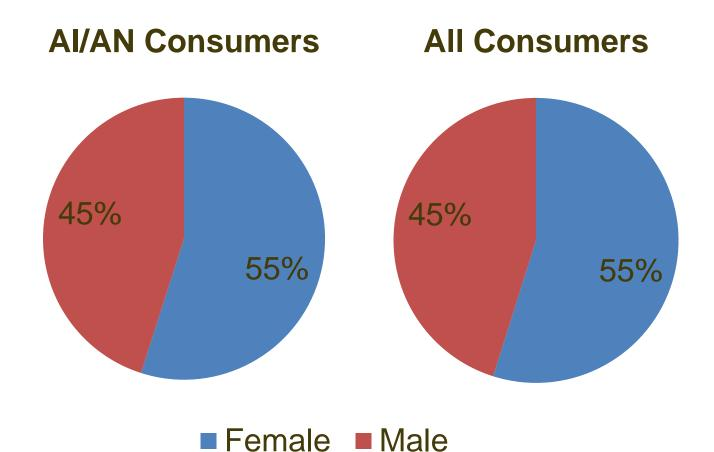


AI/AN Consumers per 1,000 Consumers (2015 FFM)



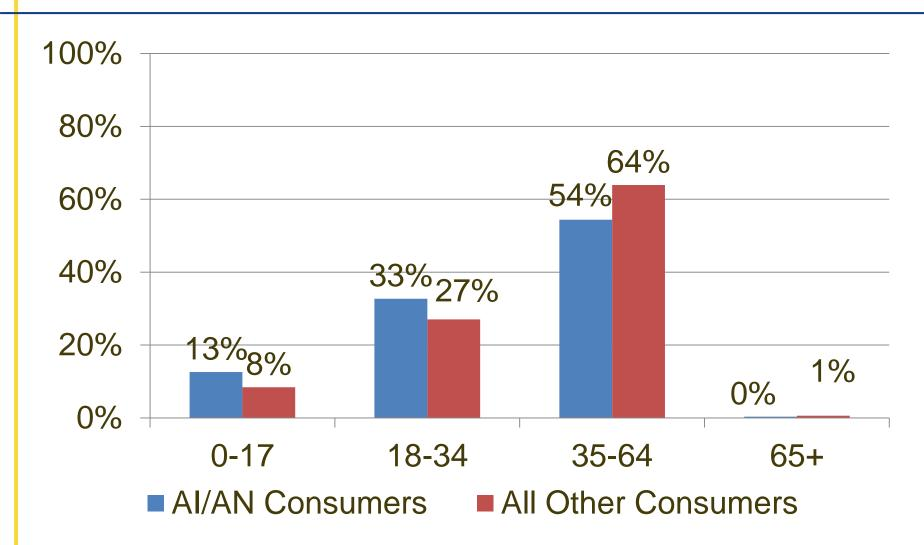


AI/AN Consumers by Gender (2015 FFM)



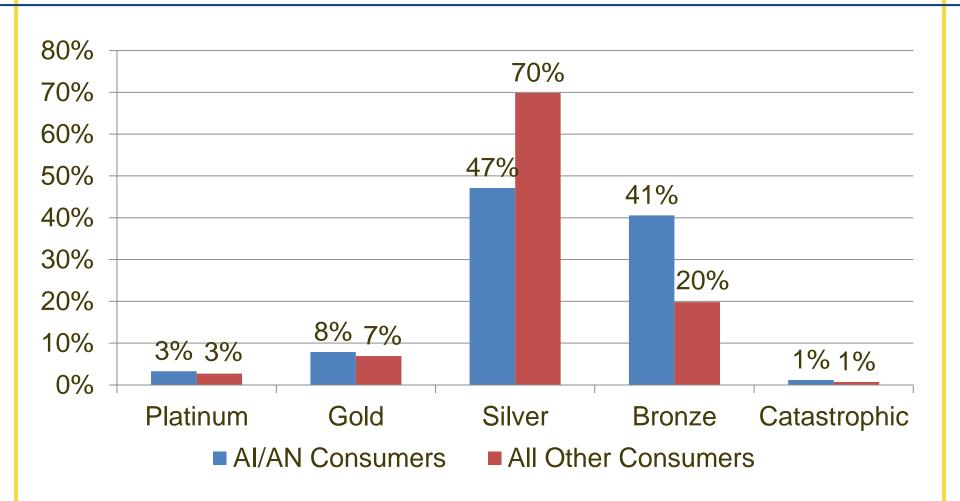


AI/AN Consumer by Age (2015 FFM)





AI/AN Consumers by Metal Level (2015 FFM)





AI/AN Consumers by Cost-Sharing Reduction Variant (2015 FFM)

